

On a mission to enhance the diagnosis of 100 million hearts

Helen Ljungdahl Round CEO

May 2022





More than 90% of patients with chest pain undergo multiple diagnostic tests – for no reason

Every day, approximately 1 million patients seek medical attention for chest pain related symptoms.¹

Common symptoms affecting 20-40%

of the population with chest pains at some point during their life time.²⁻⁵

However, less than 1 out of 10 assessed have coronary artery disease (CAD)

It is important to identify those unnecessary patient examinations and prevent significant cost burden on healthcare systems. 6-10

- 1. Epidemiology of coronary heart disease and acute coronary syndrome, Ann Transl Med. 2016 Jul; 4(13): 256
- 2. Lifetime risk of developing coronary heart disease, Lancet, 1999 Jan 9;353(9147):89-92
- 3. Therming, C. et al. Low Diagnostic Yield of Non-Invasive Testing in Patients with Suspected Coronary Artery Disease: Results From a Large Unselected Hospital-Based Sample. Eur Heart J Qual Care Clin Outcomes 2018: 4, 301-308
- 4. Winther, S. et al. Diagnostic performance of an acoustic-based system for coronary artery disease risk stratification. Heart 2018: 104, 928-935
- Douglas PM et al. Outcomes of anatomical versus functional testing for coronary artery disease. N Engl J Med 2015: 372, 1291-1300



Acarix uses innovative acoustics and AI to rule out heart disease in minutes

Rule-out of CAD in less than 10 min with 96% confidence

The novel CADScor®System enables non-invasive, AI-based rule-out of suspected CAD in patients with chest pain or shortness of breath

Used on >8,000 patients with suspected CAD

Unique CE- and FDA De Novo cleared AI technology based on more than 15 years of R&D in the Nordics and more than 45 patents

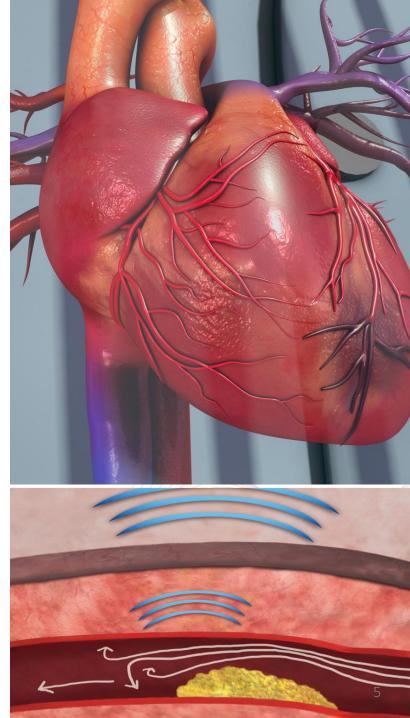


The NOVEL CADScor®System for acoustic Al-based cardiac assessments

Ultra sensitive and intelligent AI-powered diagnostic aid, rooted in strong internationally renowned Danish audio engineering and academia

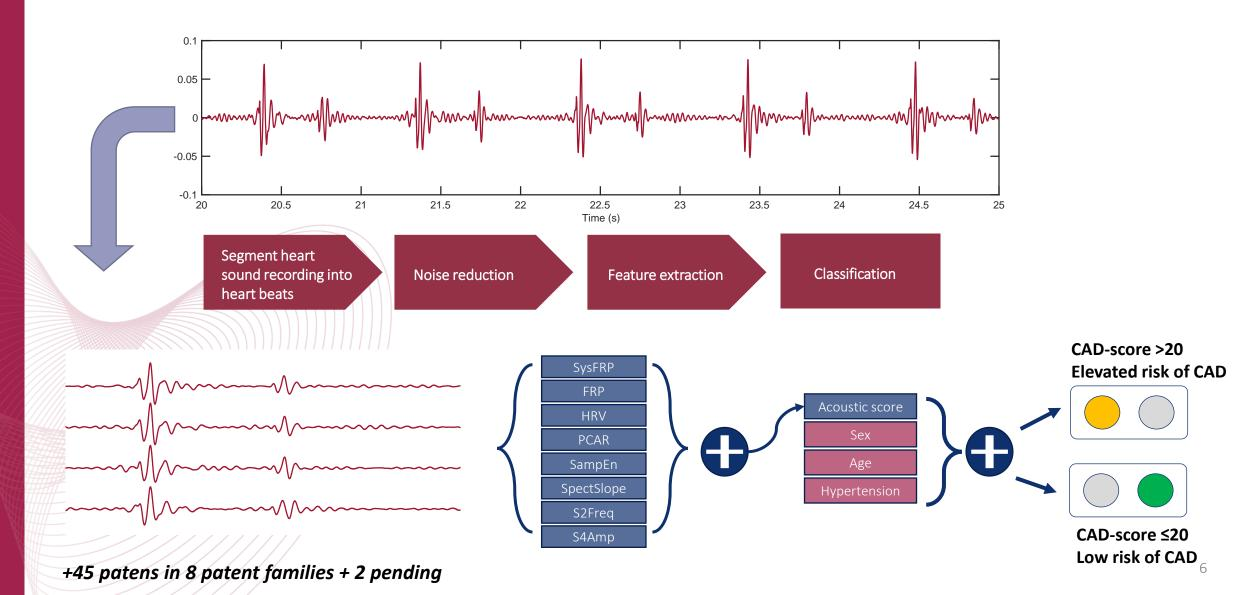






The Acarix AI-powered unique algorithm for rapid detection of CAD







CADScor®System should be used early for maximum impact



Do CADScor®System first for early rule-out



pain and suspected coronary artery disease (CAD)

> **ECG Stress** Test via treadmill

CCTA -Stress **Echo MPI Nuclear Imaging**

Invasive Coronary **Angiography**

Invasive **Treatment** (PCI etc)

Radiation equivalent of 500-1,000x ordinary x-ray14.



A clinical powerhouse in CAD detection with continued clinical development





Clinical trials overview (>8,000 patients)

ADOPT CAD (2012-13)

BIO-CAC (2014-2015)

DAN-NICAD (2014-16)

VALIDATE (2016-17)

DAN-NICAD II (2018-20)

N = 228 CAD Prevalence 28%*

Gold standard ICA confirmed CAD

N = 661 Technical Data Sub-study — DanRisk study

Gold standard ICA confirmed CAD

N = 1,675 CAD Prevalence 10.4%

Gold standard ICA confirmed CAD, including FFR

N= 226 CAD Prevalence 39%

Gold standard ICA confirmed CAD

AKUSTIK (2019-20)

FILTER-SCAD (2019-ongoing)

Continuous Algorithm Optimization

2012 2013 2014 2015 2016 2017 2018 2019 2020 2021 2022

Current CE-mark and FDA clearance

Pending Publication

Key Studies: Ongoing/Reporting Phase

Early EU commercial validation completed – now in scale up phase

150 CADScor®Systems in commercial use

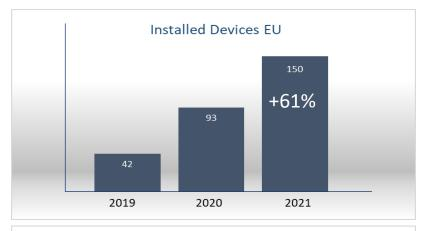
CE-marking and used in 7 markets with recurring sales and 75% gross margin

Recent funding of net SEK 69 million to support US expansion

FDA De Novo clearance, approved CPT III Code and ideal timing to enter US market with direct sales team and commercial partners to maximize impact

With a mission to impact over 100 million lives

Market estimated at USD 10 billion¹ per year, targeting primary care and cardiologists to optimize CAD diagnosis and clinical workflow







Attractive financial metrics





More than 75% gross margin business model Attractive business model with innovative personal single-use patches for each patient assessment Estimated Lifetime Value (LTV) of one delivered CADScor®System over 3 years: including use of disposable patches:

- SEK 300,000 EU
- USD 73,400 estimated US

High potential US market

- 20-40% lifetime prevalence of chest pain
- >10.5 million visits to ED and outpatient clinics
- 18 million CAD patients leading cause of death
- 30,000 cardiologist
- 45,000 emergency medicine
- 120,000 internal medicine

CADScor®System is ideal for US market, meeting a clearly defined medical need





Reimbursement code covering CADScor®System

AMA granted CADScor®System CPT III code, which will be active in July 2022. In meantime, HCPs billing unspecified cardiac code with USD 200 payment



New chest pain guidelines opening new door

Any patient with pre-test probability (PTP) of less than 15%, should not proceed with current diagnostic procedures.

CADScor®System endorsed by the ACC



Large, patient driven billion \$ US market

Driving towards value-based and cost-efficent care.

Patients requiring response to chest pain in clinics

Ideal timing and market conditions for launch in US market

Structured US commercialization and expansion rapidly ongoing



Sales execution - Hybrid sales model including a direct sales team and sales agents in key regions, with IDNs, and VA. Sales partners targeting other channels and self funded employers' segment

Positioning – Targeting Primary Care, Internists, General Cardiologists and Emergency Medicine to enable early use in diagnostic pathway and workflow

Q4 2020 June 202		e 2021 S		Sept 2021		Nov 2021		Q1 2022	
FDA De Novo Clearance	Endorsemo ACC	ent from	Helen Rour appointed	nd US President		commercialization ment with Proximo cal	Hire of U	S	
May 2021		Aug 2021		Oct 2021		Dec 2021		Q1 2022	
Strengthened BO US experience	D with	Acarix USA lestablished		CPT III code granted by AMA and endorsed by ACC	d	First patients assessed billing process initiated		Sales and successful billings	

Creating shareholder value – 2024 financial and operational targets



2021/2022 Goals

- ✓ New CEO and expanded team
- ✓ US expansion
- ✓ Secured funding via new shares issue

2024 Goals

- Installed base of 3,000 CADScor®Systems with focus on US market
- Target revenue >SEK 200 M
- Gross margin >80%

Focus and plans

- Drive sales in US market, directly and with commercial partners
- Continued EU expansion in select markets
- Reimbursement approval in DE and UK
- Expansion of portfolio with Heart Failure (US)
- Experienced and strong team

A strong team with international experience to make it happen







Philip Siberg, Chair Co-founder/ex-CEO Coala Life, Chairman Senzime



Marlou Janssen-Counotte, Board Ex Medtronic, St Jude, Biotronik



Ulf Rosén, BoardEx Seed Ventures. CEO
Lobsor



Fredrik BuchM MD, Board Multiple Board positions in life science

Summary Why engage and invest in Acarix?

- Solid R&D, strong IP, regulatory approvals in place and strong comprehensive clinical data
- Commercial model proven in EU, now expanding with reimbursement coverage in the US, the largest market and potential
- 3. Compelling financial metrics and a world-class team in place to make it all happen!





Thank you!



Contact us

CEO Helen Ljungdahl Round

helen.round@acarix.com

+46 (0)73 077 02 83

CFO Christian Lindholm

christian.lindholm@acarix.com

+46 (0)70 511 83 33